OPERATOR MANUAL / SCHEMATIC

MACHINE SPECIFICATIONS:

PRINT AREA = 5"x 5"

DIAMETER = 48"

MAXIMUM FRAME SIZE = 9" WIDE 13" LONG

IMAGE PLACEMENT = START IMAGE 4.5" FROM O.D.

ELECTRICAL SPECIFICATIONS:


MACHINE = 208-240 VAC @ 30 AMP

CAUTION ALWAYS CHECK FOR HIGH LEG / VOLTAGE
BETWEEN L1+L2 NEVER TO EXCEED 208-240 VAC
VOLTAGE BETWEEN GROUND AND L1 OR L2 NEVER TO
EXCEED 120 VAC


PNUEMATIC SPECIFICATIONS:

90 PSI @ 8 CFM

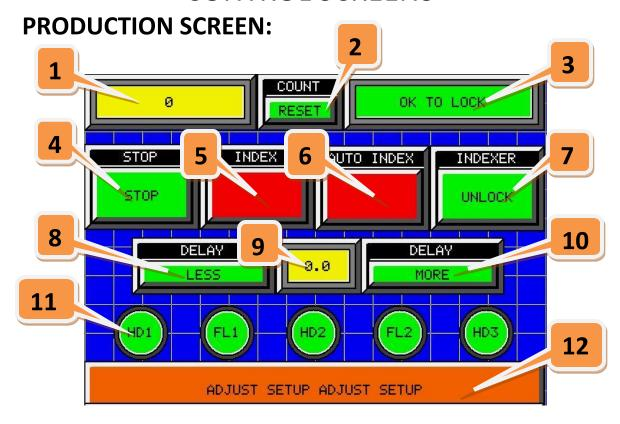
REMOVE SKIRT COVER TO ACCESS BREAKERS



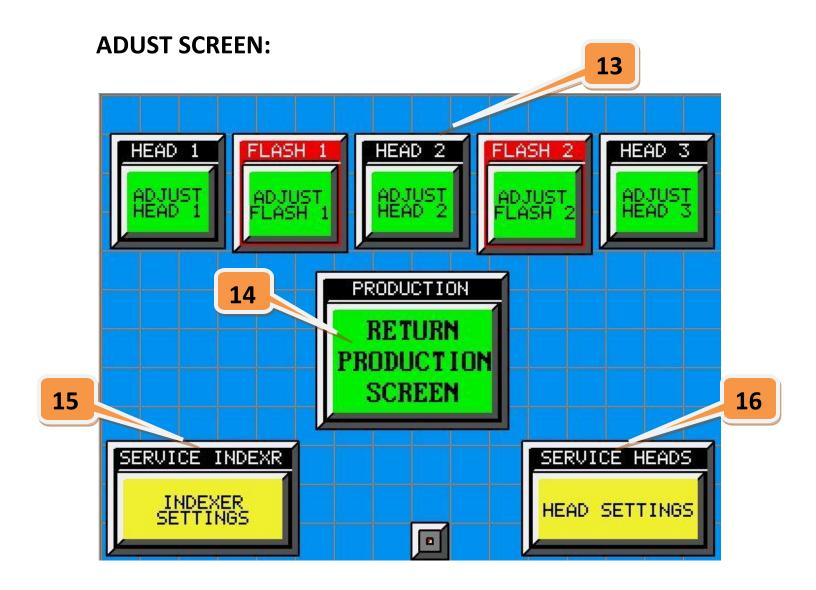
HOOK UP L1 AND L2 TO BOTTOM BREAKER (LINE)



CONTROL SCREENS



- 1 = JOB COUNT
- 2 = JOB COUNT RESET
- 3 = INDEXER ALIGHNMENT INDICATOR
- 4 = STOP AUTOMATIC CYCLE
- 5 = SINGLE CYCLE OF MACHINE
- 6 = AUTOMATIC CYCLE MACHINE
- 7 = INDEXER LOCK AND UNLOCK FOR FREE WHEEL
- 8 = LOAD LESS TIME AMOUNT TIME FOR LOADING
- 9 = LOAD TIME IN SECONDS
- 10 = LOAD MORE TIME AMOUNT TIME FOR LOADING
- 11 = STATION POWER INDICATORS
- 12 = ACCESS TO SETUP AND ADJUSTMENT MENUS

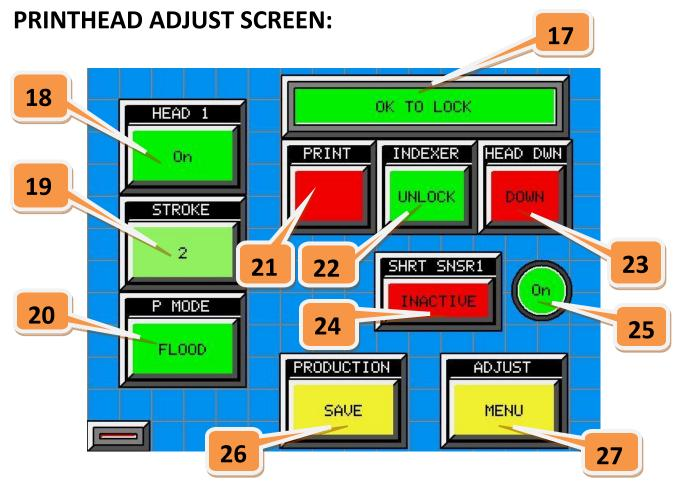


13 = CHOOSE STATION AND ENTER FOR ADJUSTMENT

14 = RETURN TO PRODUCTION SCREEN

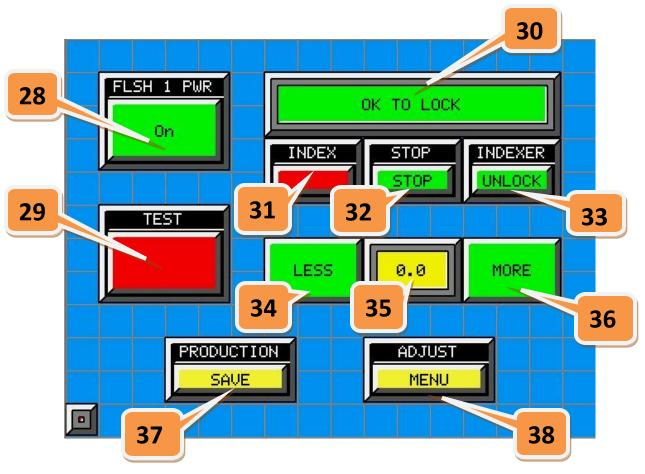
15 = ENTER INDEXER SETTINGS MENU

16 = ENTER PRINT HEAD SETTINGS MENU



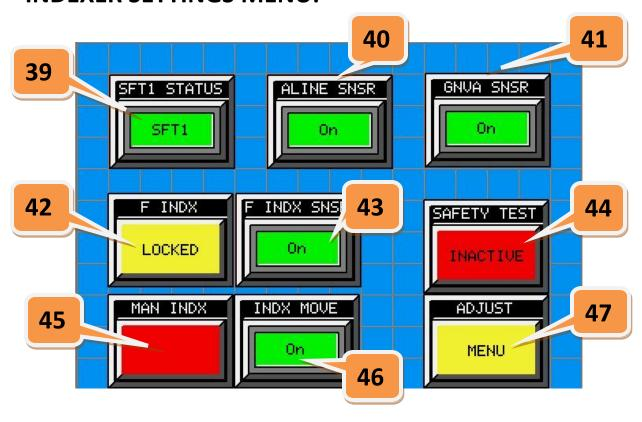
- 17 = INDEXER ALIGHNMENT INDICATOR
- 18 = PRINTHEAD POWER ON / OFF
- 19 = NUMBER OF PRINT STROKES
- 20 = FLOODED SCREEN OR UNFLOODED SCREEN
- 21 = PRINT ONE CYCLE (JUST PRINT HEAD)
- 22 = INDEXER LOCK / UNLOCK MODE
- 23 = HEAD MOVE UP OR DOWN FOR SETUP
- 24 = SHIRT SENSOR OVERRIDE / DEFEAT
- 25 = SHIRT SENSOR INDICATOR
- 26 = RETURN TO PRODUCTION SCREEN MENU
- 27 = RETURN TO ADJUST SCREEN MENU

FLASH UNIT ADJUST SCREEN:



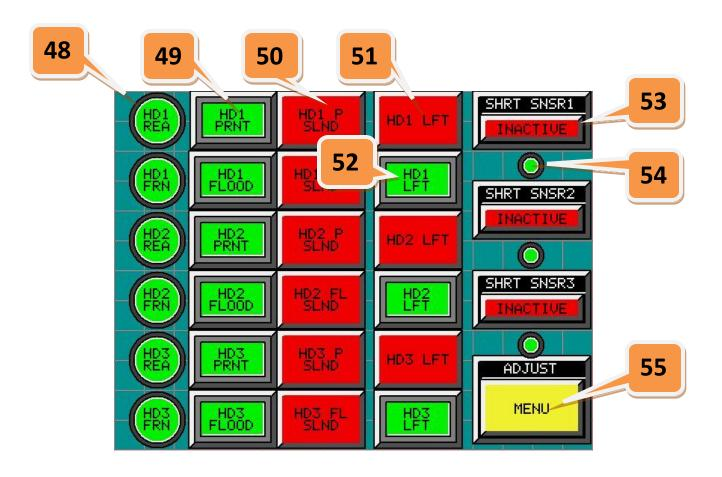
- 28 = FLASH UNIT POWER
- 29 = TEST CYCLE FLASH
- 30 = INDEXER ALIGHNMENT INDICATOR
- 31 = SINGLE INDEX MACHINE (COMPLETE CYCLE)
- 32 = STOP AUTOMATIC MODE
- 33 = INDEXER LOCK / UNLOCK MODE
- 34 = FLASH TIME LESS
- 35 = FLASH TIME DISPLAYED SECONDS
- 36 = FLASH TIME MORE
- 37 = RETURN TO PRODUCTION SCREEN MENU
- 38 = RETURN TO ADJUST SCREEN MENU

INDEXER SETTINGS MENU:




- 39 = SAFETY EYE STATUS GREEN ON RED OFF
- 40 = ALIGHNMENT SENSOR INDICATOR
- **41 = GENEVA POSITION SENSOR STATUS**
- 42 = INDEXER LOCK / UNLOCK MODES
- 43 = INDEXER LOCK SENSOR STATUS
- 44 = SAFETY TEST OVERRIDE
- 45 = MANUAL / SINGLE CYCLE MACHINE
- **46 = INDEX OUTPUT INDICATOR**
- **47 = RETURN TO ADJUST MENU**


HEAD SETTINGS MENU:

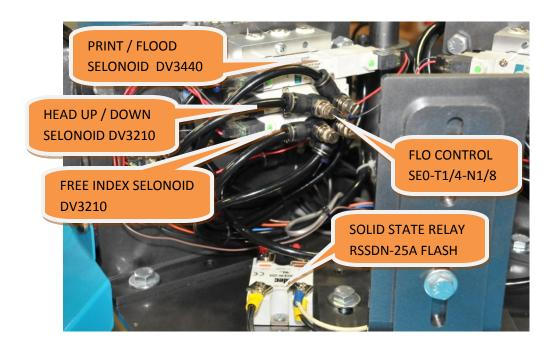



- 48 = HEAD FRONT AND REAR SENSOR INDICATORS
- 49 = HEAD PRINT AND FLOOD SELONOID INDICTORS
- 50 = ACTIVATE HEAD PRINT AND FLOOD SELONOIDS
- 51 = ACTIVATE HEAD LIFT SELONOID
- 52 = HEAD LIFT OUTPUT STATUS
- 53 = SHIRT SENSOR OVERRIDES
- 54 = SHIRT SENSOR INDICATORS
- 55 = RETURN TO ADJUST SCREEN MENU

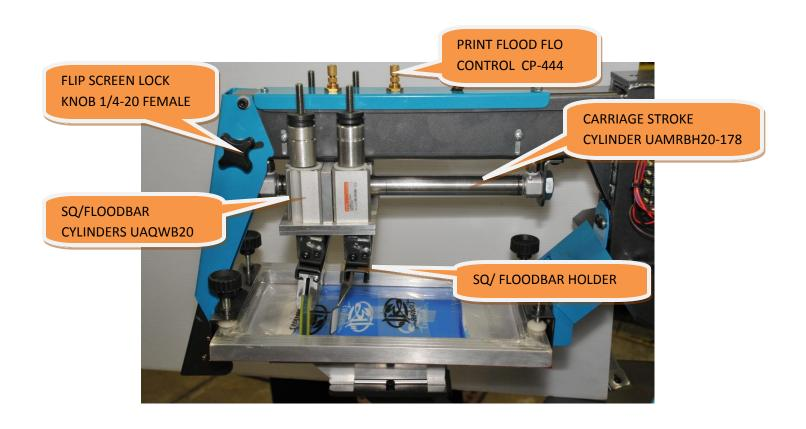
PARTS:

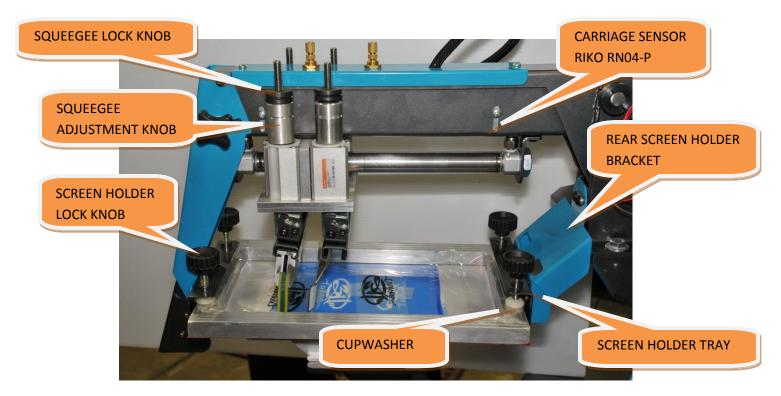















INDEXER ALIGHNMENT BOLT





QUARTZ FLASH BULB



